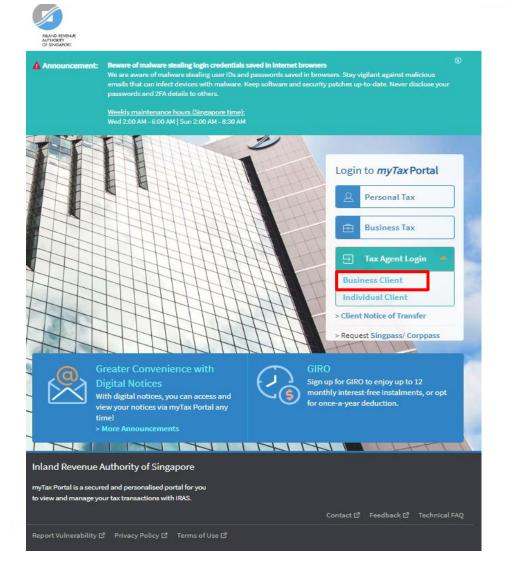
User Guide for Submit EIS Enhanced Deduction/ Allowance Records Digital Service For Tax Agent Login

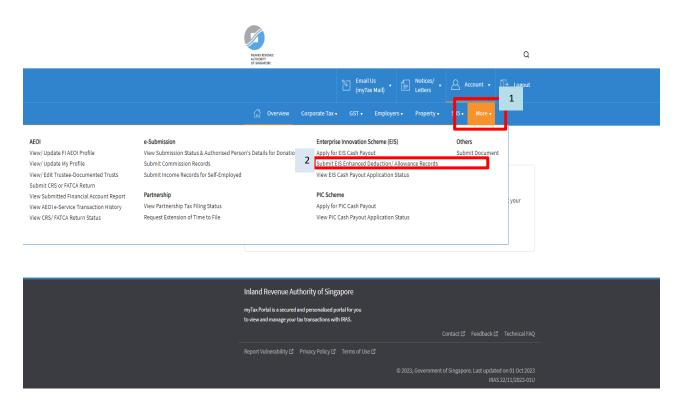


User guide (For Tax Agent): Submit EIS Enhanced Deduction/ Allowance Records Digital Service



S/N	Action/ Note	
Logging in to myTax Portal		
1	Enter the URL: https://mytax.iras.gov.sg/ESVWeb/default.aspx	
2	For Tax Agents: Select "Tax Agent Login" > "Business Client"	
3	Login with Singpass* *You may use the Singpass app or Password login	
4	Note: For partnerships, tax agents will be able to submit the EDA record on behalf of their client.	
	For individuals, tax agents will not be allowed to use the "Submit EIS Enhanced Deduction/ Allowances Records" digital service.	
	For Companies, please declare the enhanced deductions/ allowances in the Corporate Income Tax Return (CIT) by completing the details under the 'Enterprise Innovation Scheme' section of the CIT.	

User guide (For Tax Agent): Submit EIS Enhanced Deduction/ Allowance Records Digital Service



S/N	Action/ Note	
Entering myTax Portal e-Services		
1	Upon login to myTax Portal, click on "More"	
2	Select "Submit EIS Enhanced Deduction/ Allowance Records"	

User guide (For Tax Agent): Submit EIS Enhanced Deduction/ Allowance Records Digital Service - Client Selection

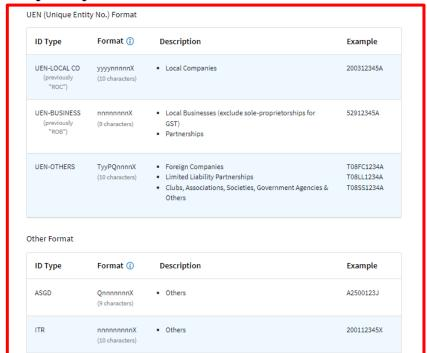
3



Client Selection
Submit EIS Enhanced Deduction/ Allowance Records



Legend for Organisation Tax Ref No.



S/N	Action/ Note
1	Select the correct "Client Tax Ref No." from the dropdown list provided
2	Click <next> after you have keyed in the Client Tax Ref No.</next>
3	Note: If you are unsure of the type of Client Tax Ref No. to use, you may refer to the legend provided for your reference before proceeding
4	Note: Please refer to the <u>User Guide for Submit EIS Enhanced Deduction/</u> <u>Allowance Records</u> for steps on how to proceed with the submission of record